

Back-to-School Fun

Students return to school each year with lots of feelings – sometimes all at once! They may be feeling excited, nervous, curious, or antsy. Reading stories and discussing the experiences of the characters is one way to help students process and be more comfortable with their range of feelings.

This activity packet includes a selection of resources for educators, parents/ caregivers, and students.

Booklist: Recommendations to mark and celebrate the return to school.

Puzzles and Activities for Students: A collection of resources for students to use independently.

Take-Home Activity: Designed for parents/caregivers to help students continue to learn at home.

Classroom Activity: Designed for educators to use in class.

Print, copy, and send home the *Take-Home Activity* and *Puzzles/Activities for Students*!

For more reading resources, visit www.RIF.org/Literacy-Central.


TABLE OF CONTENTS

Book List	3
Word Searches	4-5
Crossword Puzzles	6-7
Memory Match	8-9
Coloring Page	10
Take-home Activity	11
Classroom Activity	12
All Answer Keys	13-15



Back-to-School Book List

Recommended Books



Biscuit Goes to School

Author: Alyssa Satin Capucilli Illustrator: Pat Schories PK-2

School's First Day of School Author: Adam Rex Illustrator: Christian Robinson PK-3

Pete the Cat: Rocking in My School Shoes Author: Eric Litwin Illustrator: James Dean PK-3

How Do Dinosaurs Go to

Clifford's First School Dav

Author and Illustrator: Norman

Author: Jane Yolen


Illustrator: Mark Teague

School?

PK-2

Bridwell

PK-3







The Night Before Kindergarten Author: Natasha Wing Illustrator: Julie Durrell PK-2

This is the Way We Go To

Illustrator: Steve Bjorkman

Stuart Goes to School

Illustrator: Martin Matje

Author: Sara Pennypacker

Author: Edith Baer

School

PK-3

PK-3





Bad Kitty School Daze Author and Illustrator: Nick Bruel 2-5

Sideways Stories from Wayside School Author: Louis Sachar Illustrator: Adam McCauley 3-7





LOUIS SACHAR

Word Search (easier)

Name: Date: _ Find the words in the list below S S R Ε С Ε Т S R Ρ Y Н D W F Ε Ε U Н Т Α С Η R Н W F L Ν С Н С L B U J Α Y S Κ J D S Т 0 Ρ D Ν Ε Α Ο Ν U R S Ε Κ W 0 Ν С Μ U I Μ E С G Ρ Ν L S Ν Ρ Κ V Κ Y Т Κ W В R G Ρ U Ν J U Ε Α R Ν U Μ Н L В Α Т Κ Ε S E 0 Ρ В 0 0 Ν D L Y S J С S S G V L G Ο R S Κ V J Y С R 0 Ν S W Α Y R Κ I Ν D Ε G Α R Т Ε Ν Μ Е Μ Ν R D Е L Ε Т R Α Y W Word Bank SCHOOL **TEACHER** STUDENT PRINCIPAL NURSE LUNCH RECESS READING MATH COMPUTERS SCHOOL BUS PENCILS CRAYONS SCISSORS LEARN BOOKS ELEMENTARY **KINDERGARTEN**

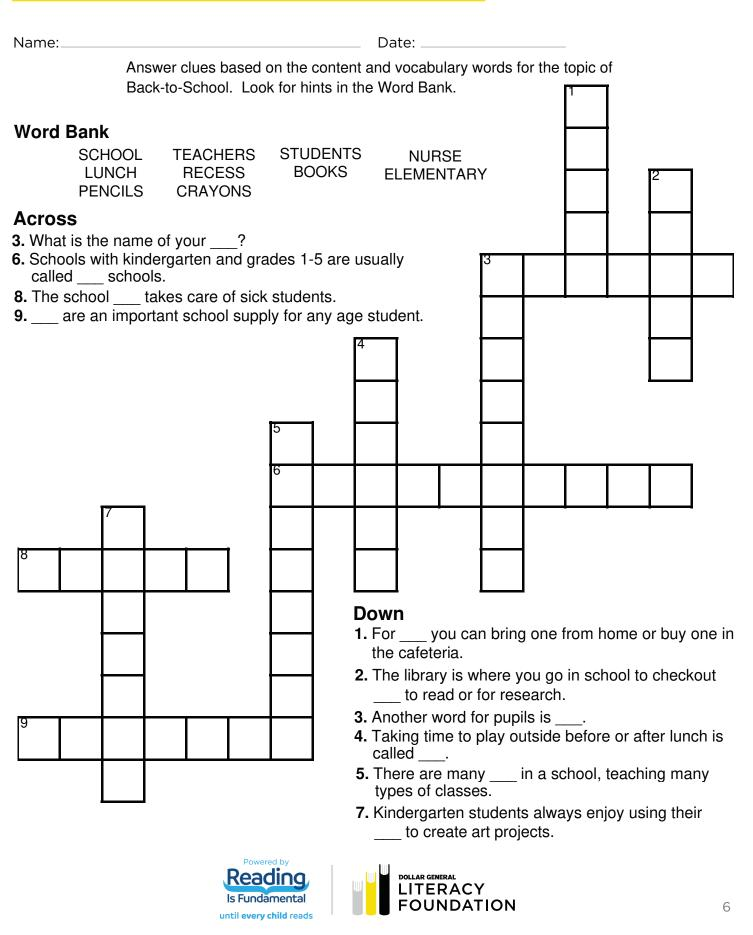




Word Search (harder)

Name:	Date:												
	Find the words in the list below												
	S	W	В	G	R	А	D	U	А	Т	Ι	0	Ν
	0	С	0	Μ	Ρ	U	Т	Е	R	S	Κ	С	L
	С	L	Н	Н	Α	S	Н	С	S	L	В	G	А
	Ι	Α	W	Ν	Κ	Т	Е	А	С	Н	Е	R	S
	А	S	Ρ	U	V	U	Н	F	Н	F	Х	А	С
	L	S	В	R	L	D	J	Е	0	L	Ρ	D	I
	S	R	0	S	Ι	Е	R	Т	0	В	L	Е	Е
	Т	0	0	Е	В	Ν	А	Е	L	А	0	S	Ν
	U	0	K	R	R	Т	С	R	А	Ν	R	D	С
	D	Μ	S	Ρ	А	S	U	Ι	Ν	D	Е	W	Е
	Ι	С	Н	0	R	U	S	А	Ρ	Е	Ι	F	В
	Е	Κ	K	G	Y	М	С	Y	Ι	А	G	Ν	В
	S	U	Т	Е	А	Μ	W	0	R	Κ	L	K	G
Word	Bank												
	SCHOOL					TEACHERS					STUDENTS		
PRINCIPAL					NURSE					CAFETERIA			
GYM						LIBRARY					READING		
МАТН						SCIENCE					SOCIAL STUDIES		
COMPUTERS					GRADES					GRADUATION			
	LEARN					EXPLORE					TEAMWORK		
	BOOKS					CLASSROOM					BAND		
CHORUS Reading Is Fundamental until every child reads													

Crossword Puzzle (easier)



Crossword Puzzle (harder) Name:_ Date: _ Answer clues based on the content and vocabulary words for the topic of Back-to-School. Look for hints in the Word Bank. Word Bank SCHOOL TEACHER NURSE CAFETERIA LAPTOPS BAND SCHOOL BUS PENCILS STUDENTS PRINCIPAL GYM LIBRARY MIDDLE GRADUATION TEAMWORK LEARN

Across

- 2. The is where you go in school to checkout books to read or for research.
- **3.** are important school supplies for all students.
- 7. can be from kindergarten, elementary, middle, or high school.
- **11.** Another word for pupils is
- **12.** The is where P.E. classes are held, along with special events for the school.
- 13. A class where you learn to play an instrument.
- 14. When it is time for lunch at school, do you go to the ____ to eat?
- **15.** The school ____ helps when students get sick.
- 16. Do you ride a _____ to school?



Down

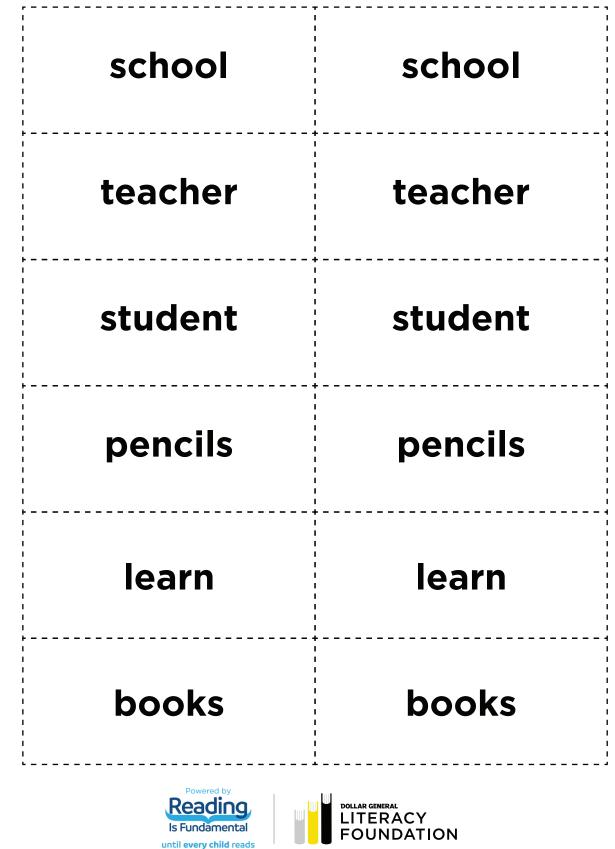
- **1.** Grades 6-8 are usually called schools.
- Are ____ part of the school supplies provided by your school? 4. Are
- 5. August or September are the times to get ready to go back to
- **6.** The is the leader of the school.
- 8. ____ is an important part of learning in any classroom.
- **9.** Do you have a favorite ?
- **10.** The purpose of going to school is to important information & knowledge.



Memory Match

 \mathcal{S}

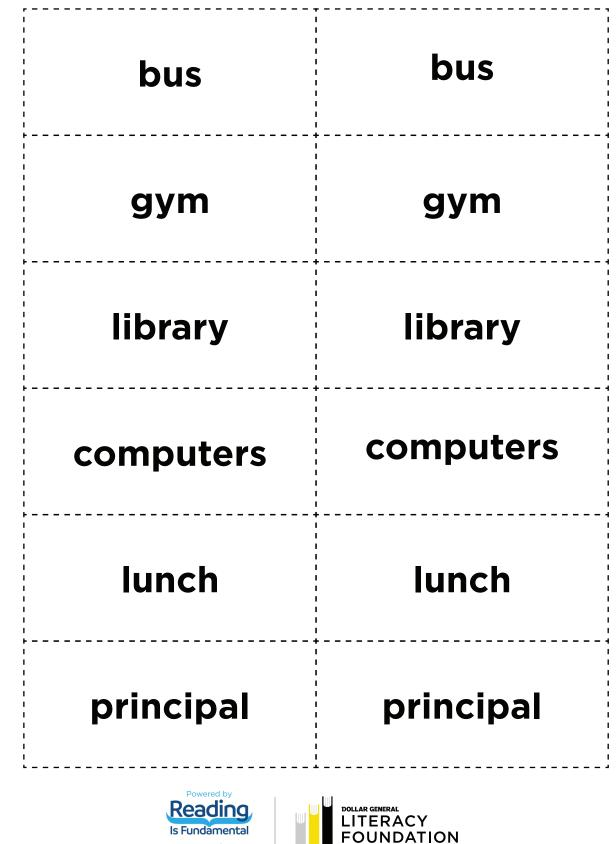
Cut along the lines to create vocabulary cards. Then, mix them up and turn them over. Flip two cards at a time, using your memory to try to find word pairs. Use each page separately for an easier version, or put all the cards together for a bigger challenge




Memory Match

 \mathcal{A}

Cut along the lines to create vocabulary cards. Then, mix them up and turn them over. Flip two cards at a time, using your memory to try to find word pairs. Use each page separately for an easier version, or put all the cards together for a bigger challenge



until every child reads







Take-Home Activity

Back-to-School Tour

Encourage your child to take you on an imaginary tour of their school using a drawing, labels, and symbols. This activity may spur more conversation about your child's experiences at school and, hopefully, keep the lines of communication open so you can continue to help them adjust happily.


STEPS:

1. Gather paper and drawing and writing utensils. If you think it would be helpful, draw an outline of your child's school (either a rough floorplan or an outline of the building).

2. Ask your child to prepare to take you on a tour of their school by drawing and labeling in key things in their day (e.g., where they eat lunch, their favorite teacher, the water fountain, the computer lab, etc.) Help them get the information on the page, as necessary.

3. Invite your child to add symbols to note their feelings about specific things: a star for favorites, an X for things they don't like too much, and a ? for things they have questions about.

4. When your child is finished, ask them to walk you through the representation of their school as if they are giving you a tour. Stop to talk about whatever comes up.





Classroom Activity

A Brand New School Year

For the following activity, read a book about a back-to-school experience with your students. Then, guide your students through the activity. This activity can be done independently, in pairs, or in small groups.

STEPS

1. Read a book about back-to-school with your students. Note: You may select a book from the enclosed Back-to-School Booklist or select one of your own books.

2. Lead a discussion that focuses on the main character in the story and how they felt about starting a new school year.

3. Have your students fold a piece of paper into fourths (one vertical fold and one horizontal fold).

4. Invite students to use drawings, words, phrases, full sentences, or a combination to complete the following quadrants. Students may have brief and simple answers or more complex answers. Modifications include pairing/grouping students, suggesting symbols such as smiley/frowny/scared faces, pre-printing and distributing feeling words, providing the summary for quadrant III, etc.

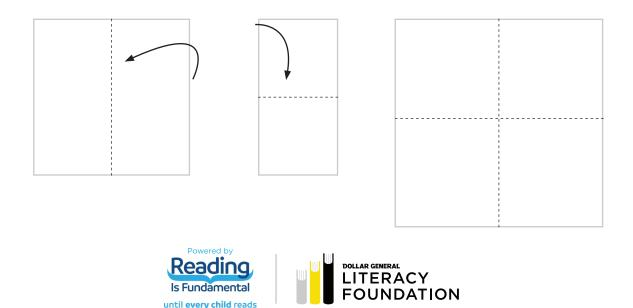
I. **Main Character (MC)**: Who was the main character? Did the main character have a name or any special characteristics? Describe the main character.

II. Feelings about Back-to-School: How did the main character feel about going back to school? What helped you understand how the main character was feeling?

III. **School Experience**: What happened when the main character went back to school? Can you write a two-sentence summary of the school experience?


IV. **New Feeling**: How did the main character feel about school at the end of the book? Did the main character's feeling change?

5. Have students share a discovery from their work with the class. For example, *Some* people are so excited about school they can't sleep the night before. Or, *Clifford was* scared of school until he went and found out everyone was nice.






Key: Word Search (easier)




Key: Word Search (harder)





Key: Crossword Puzzle (easier)



Key: Crossword Puzzle (harder)

