

reading comprehension & active thinking

Students can benefit from opportunities to listen to and to discuss books read aloud to them by adults. During a read-aloud, teachers should model thinking strategies and skills to enhance students' comprehension of the story. Modeling and guided practice during such activities will provide students with the tools needed to deepen comprehension when reading independently. Try your hand at incorporating some of the thinking strategies listed below into your daily lesson plans and use them to guide your read-aloud and teaching techniques.

- Ask your readers to make predictions about the text. They should focus on the characters' feelings, events in the plot, and problem/solution situation.
- Readers can become involved in the story by visualizing the scenes that take place throughout the book. Ask students to draw their own versions of the story action before seeing the real illustrations.
- Guide your students in formulating questions about specific characters or events in the text. Read on to answer their questions.
- Readers should try to infer or draw conclusions about characters' feelings or actions as you read the text aloud.

ELEMENTARY CHARACTER ANALYSIS Values & Decision Making

Explain the concepts of values and personalities to your students. Ask students to think about things they personally value: their families, friends, toys, etc. Get to know Llama Llama by reading Llama Llama Red Pajama, Llama Llama Mad at Mama, and Llama Llama Holiday Drama and Llama Llama Time to Share out loud to your class. Use the text and pictures in each book to find examples of Llama's values and personality traits. As a class, make a list of Llama's favorite things and words that describe his personality. Do the same for Mama Llama. Compare and contrast your lists. How are your students similar to and different from little Llama? Hand out a Venn diagram worksheet that students can use to record their thoughts about themselves on one side, thoughts about Llama on the other, and the things they have in common in the middle. Little Llama grows older with each book. Read the books in order and discuss how he changes. What does he learn at the end of each story?

MAKING CONNECTIONS To Real Life Through Text & Pictures

The Llama Llama books offer excellent opportunities to guide students in making meaningful connections to pictures or to a part of a story that reminds them of something that has happened in their own lives. Focus on the experiences of bedtime, shopping, missing a parent figure, the first day of school, and trying new things. Ask your students to share experiences they may have had that are similar to what Llama experiences in the books.



classroom activities, teaching suggestions, & questions for discussion

Llama Llama Red Pajama, Llama Llama Mad at Mama, Llama Llama Misses Mama, Llama Llama Holiday Drama and Llama Llama Time to Share lend themselves to many areas of study and can be easily incorporated into classroom lesson plans. Use the questions and activities below to encourage the application of critical thinking strategies and skills and to foster a deeper connection for students with the text, illustrations, and story. The Llama Llama books are wonderful tools that can be used to promote social and emotional learning and development.

LANGUAGE

- How many of your students know what a llama is? Have they even seen real llamas at the zoo, in books or on TV? Look up llama in the dictionary and the encyclopedia to learn a little about how the animal acts in real life. Do the llamas in Anna Dewdney's books act the same way as real llamas? How or how not? Can your students think of other books they've read with animals that act like humans?
- Select vocabulary words from each of the three books that might be unfamiliar to your students, such as *hum*, *fret*, *whimper*, *drama*, *fuss*, *pout*, *weeping*, *tizzy*, *patient*, or *snuggle*. Write the words on the board and describe their meanings. Ask the children to try using one of the new words in a sentence of their own or invite students to act them out.
- All three Llama Llama books are written in rhyme. Explain to your students what rhyming words and poetry are. Give examples of places where rhymes are used, such as songs ("Twinkle Twinkle Little Star") or other books. Ask them to identify which words rhyme with which throughout the Llama Lama stories. Then challenge students to write their own four-line verse.

ROLE PLAYING

• All three Llama Llama books are filled with fantastic action words! Assign specific action sequences to groups of students in your classroom. For example, "stomps and pouts" or "jumps and shouts" or "hums a tune." Then host an interactive read-aloud! Read each story to your class, pausing at the action sequences for students to stand and act out the motions of the words.

EMOTIONAL LEARNING


- Little Llama experiences a very wide range of emotions throughout his three books! Talk with your class about basic emotions, such as happiness, sadness, fear, loneliness, surprise, anger, boredom, and love. Ask your students to share examples of times when they might feel a certain emotion. Call out an emotion and ask students to make a face that represents that particular feeling. Or make a face yourself and ask them to call out the corresponding emotion. As you read the books, have your students identify the feelings Llama Llama experiences based on the faces he makes.
- Did your students notice that little Llama always carries a stuffed llama with him? Why do they think he does this? Ask your students to each think of something they love that makes them feel safe. Invite them to draw a picture of the item and to share with a partner why they chose that specific thing. They can even bring their items in for show-and-tell!

ARTS & CRAFTS

- Embarking on new adventures—such as going to school for the first time or joining a new classroom—can be challenging for young children. Make assimilating into your classroom community a comfortable transition by helping your students get to know one another—and you! Provide name tags for the children and ask them to decorate the tags with illustrations of their favorite places, foods, hobbies, etc. Then have them walk around the room and share their drawings with their classmates and see who has things in common with them.
- After story time with a book about little Llama, ask your students to draw a picture of their favorite scene from the story. Ask them to share why they picked the part they did. Did they relate to it in a special way? Did it make them laugh?

SHARED WRITING


• Show your students all three books in the Llama Llama series. Explain what a series is and how the same characters—as well as new ones!—appear in each of the books about Llama. After you've read the books to your class, invite your students to brainstorm about what Llama Llama's next adventure should be. As your students call out suggestions, record them on the board or on large chart paper. Select one or two ideas from the list and write a paragraph or two as a group detailing what happens to little Llama in your class's new story. Or record your students' ideas in a letter to Anna! Send it to her at:



978-0-670-05983-6 (HC) • \$16.99 • Ages 2 up Guided Reading Level G · Lexile Level AD670L

"Uproariously funny ... Dewdney's tale is bound to become a comical classic." —Kirkus Reviews

A bedtime story. A good-night kiss. And Mama Llama turns off the light. But is everything all right? NO! At least, Baby Llama doesn't think so ... And soon his whimpers turn to hollers. It's an all-out llama drama! Until Mama returns to set things right. In this infectious rhyming read-aloud, children will relate to Baby Llama's need for comfort, as much as adults will appreciate Mama Llama's reassuring message.




978-0-670-06240-9 (HC) • \$15.99 • Ages 2 up Guided Reading Level G · Lexile Level AD670L

"Adorable and endearing . . . a perfect choice for preschool read-alouds."

—Kirkus Reviews

"A real charmer that will leave preschoolers giggling and parents appreciating the familiar scenario."—*Booklist*


It's Saturday, and Mama Llama has just a little shopping to do. Bread and pasta, socks and shoes. Is Llama Llama having a good time? NO! Before Mama Llama knows it, everything she put in the shopping card is flying out of it. Llama Llama is mad! He doesn't want to be shopping—he wants to be playing.



978-0-670-06198-3 (HC) • \$16.99 • Ages 2 up Guided Reading Level G · Lexile Level AD670L

"Emotionally realistic storytelling, a bouncing rhythm, skilled rhyming, and expressive paintings in bright colors make for a pleasing package."—School Library Journal

Time to get up, get dressed, and get going, because it is Llama Llama's first day of school! Meet the teachers. Find new friends. But wait . . . where is Mama Llama going? It's too much for little Llama . . . Llama Llama misses Mama! All school-aged children will relate to Llama Llama in this sweet and satisfying story. With repeated readings, the llama llamas in your life will learn the same thing little Llama does—that school can be fun!



978-0-670-01161-2 (HC) · \$16.99 · Ages 2 up Guided Reading Level G · Lexile Level AD670L

"This story is as familiar as a favorite ornament. Llama fans and newcomers alike will be charmed." – School Library Journal

If there's one thing Llama Llama doesn't like, it's waiting. He and Mama Llama rush around, shopping for presents, baking cookies, decorating the tree . . . but how long is it until Christmas? Will it ever come? Finally, Llama Llama just can't wait any move! It takes a cuddle from Mama Llama to remind him that "Gifts are nice, but there's another: The true gift is, we have each other."



978-0-670-01233-6 (HC) · \$16.99 · Ages 2 up Guided Reading Level G · Lexile Level AD670L

"This picture book will be a pleasure to share with friends, old and gnu." – *School Library Journal*

Llama Llama has new neighbors! Nelly Gnu and her mama stop by for a play date, but Llama's not so sure it's time to share all his toys... especially his little Fuzzy Llama! The fun turns to tears when Fuzzy Llama is ripped in two, "all because of Nelly Gnu!" Mama comes to the rescue and fixes Fuzzy, but she makes it clear: "I'll put Fuzzy on the stairs, until you're sure that you can share." Fun to read aloud and helpful to children and parents alike, Llama Llama Time to Share is for any child who needs a little encouragement in sharing.



anna dewdney is

York Times bestsellers Llama Llama Red Pajama, Llama Llama Mad at Mama and Llama Llama Misses Mama. She lives in a very old house in southern Vermont and is the mama of two away-at-school daughters and two stay-at-home dogs.

Visit her at www.annadewdney.com.



Visit
www.llamallamabook.com
to download FREE
printable activity pages,
games and
a special teacher
section!